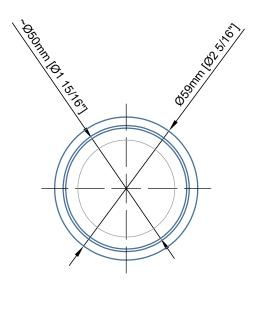
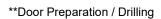
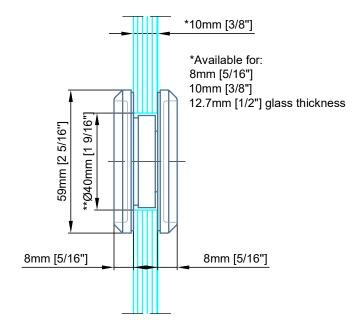
Copyright MWE NA Inc., all rights reserved. Reproduction or other use of these designs without written consent from MWE NA Inc. is prohibited.

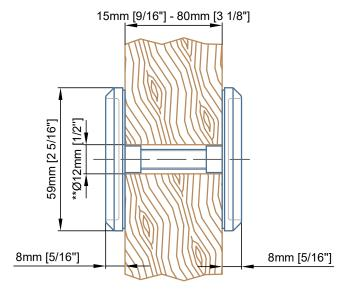
Technical drawings are subject to change without notice. All millimeter dimensions are exact and supersede inch conversions.

## Glass to be tempered









GR.5905 cup pull (for wood or glass doors)

Date Prepared: Nov 2018

Prepared By: CDA



Email: info@mwe-na.com phone: (954)982-6595

www.mwe-na.com